

INCANDESCENT all-purpose, decorative and specialty lighting ...

Westinghouse offers a wide range of incandescent lamps to meet decorative, general purpose, low voltage, specialty and rough service applications.



A21

Energy Used (Watts)	Lamp Base		Footnotes	Domestic Code	Volts	Master Carton/ Inner Pack	Pack Type	Finish	Filament Type	Avg. Rated Hours	Light Appearance (Kelvin)	Brightness (Lumens)	Life in Years*	Est. Yearly Energy Cost**	MOL
150	Med.	03970		150A21	120	36/6	Box	Clear	CC6	1000	2700	2650	0.9	\$18.07	5″
	Med.	03971		150A21/F	120	36/6	Box	Frost	CC6	1000	2700	2650	0.9	\$18.07	5″
	Med. (04542	4	150A21/130	130	36/6	Box	Clear	CC6	1000	2700	2650	0.9	\$18.07	5″
	Med. (04540	4	150A21/F/130	130	36/6	Box	Frost	CC6	1000	2700	2650	0.9	\$18.07	5″
	Med.	36959	4	150A21/F/130	130	60/6	Box	Frost	CC6	1000	2700	2650	0.9	\$18.07	5″

A23 AND PS30

Energy Used (Watts)	Lamp Base	ltem No.	Footnotes	Domestic Code	Volts	Master Carton/ Inner Pack	Pack Type	Finish	Filament Type	Avg. Rated Hours	Light Appearance (Kelvin)	Brightness (Lumens)	Life in Years*	Est. Yearly Energy Cost**	MOL
A23															
200	Med.	03972		200A23	120	12	Box	Clear	CC6	750	2700	3850	0.6	\$24.09	5.5″
	Med.	03973		200A23/F	120	12	Box	Frost	CC6	750	2700	3800	0.6	\$24.09	5.5″
	Med.	04543	4	200A23/130	130	12	Box	Clear	CC6	750	2700	3850	0.6	\$24.09	5.5″
	Med.	36960	4	200A23/F/130	130	60/6	Box	Frost	CC6	750	2700	3600	0.6	\$24.09	5.5″
PS30															
300	Med.	03974		300PS30	120	12	Box	Clear	C9	750	2850	5870	0.6	\$36.14	8″
	Med.	03975		300PS30/F	120	12	Box	Frost	C9	750	2850	5860	0.6	\$36.14	8″

3-WAY

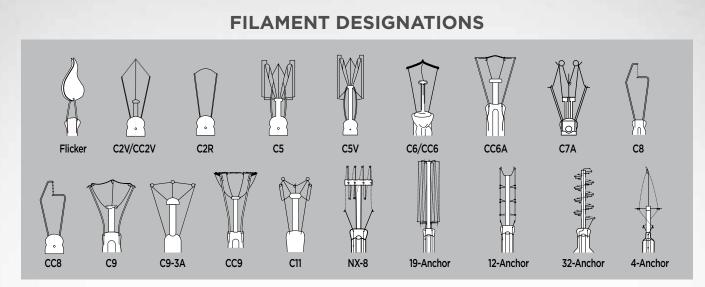
Energy Used (Watts)	Lamp Base	ltem No.	Footnotes	Domestic Code	Volts	Master Carton/ Inner Pack	Pack Type	Finish	Filament Type	Avg. Rated Hours	Light Appearance (Kelvin)	e Brightness (Lumens)	Life in Years*	Est. Yearly Energy Cost**	MOL
A19															
30/70/100	Med.	03908		30/70/100A/SW	120	36/6	Box	Soft White	CC6	2000	2700	275/950/1225	1.8	\$12.05	4.13"
A21															
30/70/100	Med.	03903		30/70/100A21/SW	120	36/6	Box	Soft White	CC6	2000	2700	275/950/1225	1.8	\$12.05	5″
50/100/150) Med.	03904		50/100/150A21/SW	120	36/6	Box	Soft White	CC6	2000	2700	500/1350/1850	1.8	\$18.07	5″
	Med.	03964		50/100/150A21/SW 2PK	120	36	Box	Soft White	CC6	2000	2700	500/1350/1850	1.8	\$18.07	5″
	Med.	03410		50/100/150A21/RNL	120	36/6	Box	Radiant Natural Light®	CC6	1200	2700	400/1040/1400	1	\$18.07	5″
	Med.	04548	4	50/100/150A21/SW/130	130	36/6	Box	Soft White	CC6	2000	2700	500/1350/1850	1.8	\$18.07	5″
	Med.	36961	4	50/100/150A21/SW/130	130	60/6	Box	Soft White	CC6	2000	2700	500/1350/1850	1.8	\$18.07	5″

* Based on 3 hrs./day ** Based on 3 hrs./day 11¢/kWh – Cost depends on rates and use.

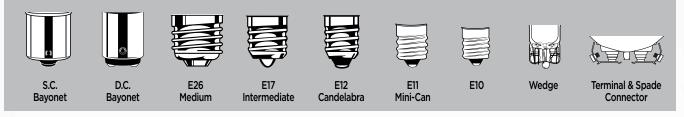
Footnotes
1 New Item
2 Canadian Standards Association (3)
3 Eco-Halogen Energy-Saving Technology

4 Commercial Service* 5 Fan 6 Non-Stick Base 7 Krypton(KR) 8 Vibration Resistant lamps are designed for vibration service only. 9 Rough Service lamps are designed for rough service applications.






INCANDESCENT BASE TYPES



INCANDESCENT LAMP SHAPES



www.westinghouselighting.com

