CCEL Series CHICAGO EDGE-LIT EXIT SIGN

FEATURES

- · Quick installation
- Full recharge within 24 hours
- · AC-on and test switch
- · Fully automatic two-stage charger
- Surface or Recessed models with STAIRS or EXIT

DATE:	LOCATION:
TYPE:	PROJECT:
CATALOG #:	





Recessed Ceiling Mount

Surface Mount

RELATED PRODUCTS

8 CLS Series - Emergency Light

8 CLSC Series - Combination Exit/Emergency Light



SPECIFICATIONS

APPLICATION

• The CCEL Series is approved for use in the City of Chicago and can be configured with STAIRS or EXIT to include the directional arrow

CONSTRUCTION

- The surface mount housing is made of extruded aluminum and the recessed in 20 gage steel with satin aluminum or white finish
- The surface mount design can be top, end or ceiling mounted by use of a supplied canopy

INSTALLATION

- · The recessed design can be ceiling or wall mounted by selection and includes a backbox
- CCEL Recessed Bar Hanger Kit required for use with CCELR recessed exit when installing in T-Grid ceiling applications

ILLUMINATION

• The CCEL Series offers bright, even and highly reliable LED illumination with direction configurable STAIRS or EXIT acrylic panels

COMPLIANCES

- City of Chicago
- UL Listed for Damp Locations (0C° to 50°C)
- NFPA101
- NEC
- OSHA

WARRANTY

- 5 year full unit warranty
- · See HLI Standard Warranty for additional information



CCEL Series

ORDERING GUIDE

CATALOG #

DATE:	LOCATION:
TYPE:	PROJECT:
CATALOG #:	

Example: CCELSWE-NP

CCEL					-	Accessories
Model	Mounting Type	Faces	Operation	Finish Color	Panel Code	CCELR-BHK CCEL Recessed Bar Hanger Kit*
CCEL Chicago Edge-Lit Exit Sign	S Surface R Recessed Ceiling W Recessed Wall	S Single D Double	A AC Only E Emergency	A Aluminum W White	Single Face Models 3 "EXIT" (no arrows) 6 "EXIT" (right arrow) 9 "EXIT" (left arrow) 12 "EXIT" (double arrow) 2 "STAIRS" (no arrows) 5 "STAIRS" (right arrow) 8 "STAIRS" (left arrow) 11 "STAIRS" (double arrow) Double Face Models 18 18 "EXIT" (no arrows) 21 "EXIT" (right / left arrow) 24 "EXIT" (double arrow) 17 "STAIRS" (no arrows) 20 "STAIRS" (right / left arrow) 23 "STAIRS" (double arrow)	Note * Required for use with CCELR recessed exit when installing in T-Grid ceiling applications

STOCKED OPTIONS

HOUSING

Catalog Number	Description
CCELSWA-NP	Surface, AC, White, No Panel
CCELSWE-NP	Surface, EM, White, No Panel
CCELSWA-NPS	STAIRS, Surface, AC, White, No Panel
CCELSWE-NPS	STAIRS, Surface, EM, White, No Panel
CCELRWA-NP	Recessed, AC, White, No Panel
CCELRWE-NP	Recessed, EM, White, No Panel
CCELRWA-NPS	STAIRS, Recessed, AC, White, No Panel
CCELRWE-NPS	STAIRS, Recessed, EM, White, No Panel
CCELR-WALLKIT	Recessed Wall Mount Kit(EXIT)
CCELR-WALLKIT-STAIRS	Recessed Wall Mount Kit(STAIRS)

Notes: 1. Housing Size is different for EXIT or STAIRS 2. The recessed wall-mount kit is specific for EXIT or STAIRS. Ensure correct selection. 2. Order appropriate housing, then order corresponding panel shown below

INPUT POWER REQUIREMENTS

	Input W	atts (W)	Input Amps (A)	
	120VAC	277VAC	120VAC	277VAC
AC Models	4.3	4.7	0.040A	0.02A
Emergency Models	4.5	4.9	0.042A	0.02A

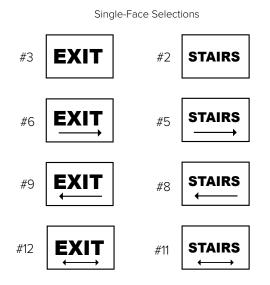
PANEL

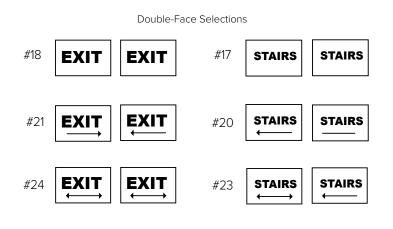
Ca	talog Number	Description
CE	P3-ENA	EXIT panel, no arrow
CE	P6-ERA	EXIT panel, Right Arrow
CE	P9-ELA	EXIT panel, Left Arrow
CE	P12-EDA	EXIT panel, Double Arrow
CE	P18-ENA	Double Face EXIT panel, no Arrow
CE	P24-EDA	Double Face EXIT panel, Double Arrow
CE	P21-ELARA	Double EXIT panel, Left/Right Arrow
CE	P2-SNA	STAIRS panel, no arrow
CE	P5-SRA	STAIRS panel, Right Arrow
CE	P8-SLA	STAIRS panel, Left Arrow
CE	P11-SDA	STAIRS panel, Double Arrow
CE	P17-SNA	Double Face STAIRS panel, no Arrow
CE	P23-SDA	Double Face STAIRS panel, Double Arrow
CE	P20-SLARA	Double Face STAIRS panel, Left/Right Arrow





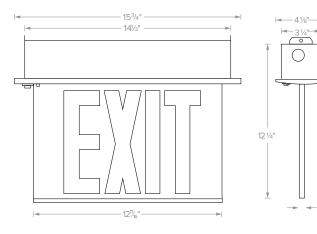
SPECIFICATIONS





DIMENSIONS

RECESSED MODEL



WALL MOUNT MODEL

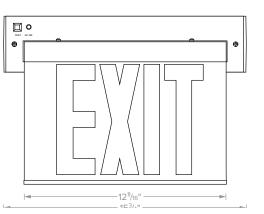
-

⊸7⁄₁₆"

141/8"

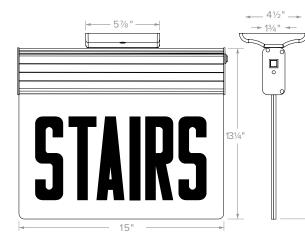
Ā

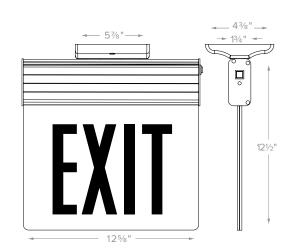
31⁄8"



- 4³/4"**→** (101/16" **←**⁷/₁₆"

SURFACE MOUNT MODEL







Page 3/3 Rev. 08/14/20 DL_CCEL_SPEC

© 2020 Dual-lite, a division of Hubbell Lighting, Inc. Specifications subject to change without notice. 701 Millennium Blvd • Greenville, SC 29607 / Tel 864.678.1000 / Website www.dual-lite.com