

# Outdoor Lighting

Discretionary & Stock Solutions Guide



# TWR and TWS LED Wall Pack Luminaires

### TWR1 | TWR2 | TWS

TWR and TWS LED wall packs offer the traditional shape you've grown accustomed to, coupled with the technology you need. Featuring adjustable lumen output, switchable color temperature and a switchable photocell, TWR and TWS LED wall packs allow for customized solutions to meet the unique requirements of each job site with 18 configurations in one product.

Designed to blend in effortlessly, TWR and TWS LED wall packs eliminate unsightly marks and stains left by replacing older fixtures as their size and dimensions are the same as the typical legacy HID wall pack. Replace one or replace them all, TWR and TWS LED wall packs are cost-effective, energy efficient, and always in stock making them an ideal solution for many outdoor applications.













**TWR1** – 2,300 / 5,300 / 8,500 lumens 13.2 in x 9.4 in x 7.2 in



**TWR2** – 8,200 / 12,100 / 16,100 lumens 17.1 in x 9.2 in x 7.9 in



**TWS** – 1,000 / 1,700 / 2,400 lumens 11 in x 6.9 in x 5.2 in

### **Choose Your Options on the Fly!**


The TWR and TWS LED wall packs include three adjustable lumen settings, three switchable color temperatures, and a switchable photocell to provide superior flexibility for project-specific customization that is easy to adjust on location.



	TWR and TWS Stock Configurations												
Luminaire	minaire HID Replacement Lumen Input Power Voltage Finish Catalog Number CI Code UPC												
TWR1	250W	2,300 – 8,500	16 – 59W	120-347V		TWR1 LED ALO SWW2 UVOLT PE DDBTXD	*280GWW	00196183389947					
TWR2	400W	8,200 – 16,100	55 – 112W	120-347V	Dark Bronze	TWR2 LED ALO SWW2 UVOLT PE DDBTXD	*280GX5	00196183390028					
TWS	100W	1,000 – 2,400	7 – 17W	120-277V		TWS LED ALO SWW2 MVOLT PE DDB M2	*280JKF	00196183403322					







# **TWX LED Wall Pack Luminaires**

## TWX1 | TWX2 | TWX3

The TWX LED wall pack, with its sleek design, features premium borosilicate glass lens that is designed specifically for this product, working in conjunction with the highefficiency light engine to provide superior illumination while minimizing wasted up-light. The new slim design allows more product to be placed on the distributor shelf and creates a less obtrusive appearance on the building. TWX LED is available in three sizes in both glass and polycarbonate lens options, creating a complete and compelling offering.





Geometric shape covers the footprint of a typical HID wall pack, covering any unsightly stains.



Adjustable Light Output (ALO) technology option dials in to desired output to match the needs of any jobsite and reducing the number of stocked SKUs.



The redesigned and reduced lens size allows for a better light distribution and eliminates any direct glare from LEDs, available in both glass and polycarbonate.



The TWPX LED vandal-resistant wall pack features a premium polycarbonate lens designed to make these luminaires tough enough to take real world abuse in applications such as parks and recreation areas, locker rooms, entry ways or any other high-traffic public spaces.



All colors are offered in smooth or textured finish.

Stocked TWX luminaires offered in textured dark bronze.



**TWX1** – 2,950 lumens 12 in x 7.5 in x 5 in



**TWX2** – 6,850 lumens 9 in x 13 in x 4.5 in



CS CONTRACTOR SELECT

**TWX3** – 13,850 lumens 14 in x 18 in x 5 in

	4000K Stock Configurations											
Luminaire	HID Replacement Wattage	Adjustable Lumen Output	Input Power	Voltage	Finish	Catalog Number	CI Code	UPC				
TWX1	100W	600 - 2,950	22W			TWX1 LED ALO 40K MVOLT DDBTXD	*268TUH	00194994620464				
TWX2	250W	1,450 - 6,950	54W			TWX2 LED ALO 40K MVOLT DDBTXD	*268TUM	00194994620488				
TWX2	250W	1,450 - 6,950	54W	MVOLT (120V - 277V)	Textured Dark Bronze	TWX2 LED ALO 40K MVOLT PE DDBTXD	*268TUN	00194994620402				
TWX3	400W	2,900 - 13,850	108W			TWX3 LED ALO 40K MVOLT DDBTXD	*268TUY	00194994620594				
TWX3	400W	2,900 - 13,850	108W			TWX3 LED ALO 40K MVOLT PE DDBTXD	*268TV0	00194994620600				

NOTE: See Specification Sheet for TWPX LED configurations.

	5000K Stock Configurations											
Luminaire	HID Replacement Wattage	Lumen Output	Input Power	Voltage	Finish	Catalog Number	CI Code	UPC				
TWX1	100W	600 - 2,950	22W			TWX1 LED ALO 50K MVOLT DDBTXD	*268TUF	00194994620457				
TWX2	250W	1,450 - 6,950	54W			TWX2 LED ALO 50K MVOLT DDBTXD	*268TUR	00194994620495				
TWX2	250W	1,450 - 6,950	54W	MVOLT (120V - 277V)	Textured Dark Bronze	TWX2 LED ALO 50K MVOLT PE DDBTXD	*268TUS	00194994620501				
TWX3	400W	2,900 - 13,850	108W			TWX3 LED ALO 50K MVOLT DDBTXD	*268TV2	00194994620549				
TWX3	400W	2,900 - 13,850	108W			TWX3 LED ALO 50K MVOLT PE DDBTXD	*268TV3	00194994620433				

NOTE: See Specification Sheet for TWPX LED configurations.

4

# **WPX LED Wall Pack Luminaires**

# WPX0 | WPX1 | WPX2 | WPX3

The WPX family of LED wall packs are your best choice for everyday wall mounted lighting needs. No longer will your customers have to sacrifice performance and style to get the low initial cost that they demand.







#### **Benefits for Contractors:**

The WPX is offered in four sizes with configurable options, ideal footprint dimensions and easy installation, meeting the needs of any application. The results are installations that your customers can be proud of for both their sustainability and their architecture.



Geometric shape fully covers the footprint of a typical HID wall pack, covering any unsightly stains.



Multi-volt (120V – 277V) button photocell option for dusk-to-dawn operation.

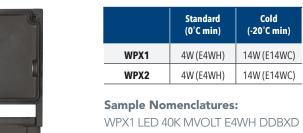


Easy installation options with integral wiring compartment. Mount directly over standard recessed or surfacemount junction boxes or use one of three ½" threaded conduit hubs for surface conduit mounting.





Superior illumination with wide, uniform distribution with LED array for minimal glare (no high intensity chip-on board LEDs that cause discomfort glare).





Self-contained emergency battery backup solution which is critical to safety and building codes. Available on WPX1 and WPX2.



**WPX0** – 850 – 1,650 lumens 5.5 in x 5.75 in x 2 in *ADA Compliant!* 



**WPX1 P1** – 1,550 lumens **WPX1 P2** – 2,900 lumens 11.1 in x 8.1 in x 3.2 in *ADA Compliant!* 



**WPX2** – 6,000 lumens 12.3 in x 9.1 in x 4.1 in



**WPX3** – 9,200 lumens 13 in x 9.5 in x 5.5 in

Switchable Stock Configurations										
Luminaire HID Replacement Lumen Upc Voltage Finish Catalog Number CI Code UPC										
WPX0	70W HID	850- 1,650	6.4 - 13W	MVOLT (120V – 277V)	Dark Bronze	WPX0 LED ALO SWW2 MVOLT PE DDBXD M2	*276U4U	00196182511806		

\*Note - switchable photocell included

	3000K Stock Configurations											
Luminaire	HID Replacement Wattage	Lumen Output	Input Power	Voltage	Finish	Catalog Number	CI Code	UPC				
WPX1 P1	70W HID	1,550	11W			WPX1 LED P1 30K MVOLT DDBXD	*266CN3	00194994017684				
WPX1 P2	150W HID	2,900	24W	MVOLT	Dark Bronze	WPX1 LED P2 30K MVOLT DDBXD	*265SWH	00193048870541				
WPX2	250W HID	6,000	47W	(120V – 277V)		WPX2 LED 30K MVOLT DDBXD	*265SX2	00193048870725				
WPX3	400W HID	9,200	69W			WPX3 LED 30K MVOLT DDBXD	*265SX8	00193048870800				

	4000K Stock Configurations											
Luminaire	HID Replacement Wattage	Lumen Output	Input Power	Voltage	Finish	Catalog Number	CI Code	UPC				
WPX1 P1	70W HID	1,550	11W			WPX1 LED P1 40K MVOLT DDBXD	*266CN9	00194994017714				
WPX1 P2	150W HID	2,900	24W	MVOLT	Dark Bronze	WPX1 LED P2 40K MVOLT DDBXD	*265SWK	00193048870589				
WPX2	250W HID	6,000	47W	(120V – 277V)		WPX2 LED 40K MVOLT DDBXD	*265SX3	00193048870756				
WPX3	400W HID	9,200	69W			WPX3 LED 40K MVOLT DDBXD	*265SX9	00193048870794				

	5000K Stock Configurations												
Luminaire	CI Code	UPC											
WPX1 P1	70W HID	1,550	11W			WPX1 LED P1 50K MVOLT DDBXD	*266CN9	00194994017714					
WPX1 P2	150W HID	2,900	24W	MVOLT	Dark Bronze	WPX1 LED P2 50K MVOLT DDBXD	*265SWM	193048870572					
WPX2	250W HID	6,000	47W	(120V – 277V)		WPX2 LED 50K MVOLT DDBXD	*265SX6	193048870770					
WPX3	400W HID	9,200	69W			WPX3 LED 50K MVOLT DDBXD	*265SX9	00193048870794					

Outdoor LED Wall-Mounted Luminaires

# **HomeGuard LED Security Lights**

#### **HGX LED**

The HomeGuard LED family of residential security floodlights, with rugged die cast aluminum construction, are long-lasting, energy-efficient solutions that may be mounted on the wall or under the eaves.

HomeGuard LED security lights are available with the right feature sets for every application; ranging from a low-cost version for switched circuit applications all the way to a fully-featured product that includes an integral photocell for automatic dusk-to-dawn lighting, color-switching, lumen switching and a motion sensor.





CS CONTRACTOR SELECT



Easy, tool-less aiming, directing the light where it is needed.



Integrated visors allow for visually pleasing illumination with minimal glare.



Modern design with user-friendly controls.

Non-obtrusive motion sensor with elegant 4000K accent light and CCT color switching on the heads.



Adjustable Light Output (ALO) and CCT color switching from warm, cool or daylight settings (3000K / 4000K / 5000K).



HGX 2RH



HGX 2RH ALO SWW2 PE



**HGX 3RH ALO SWW2 PE** 



HGX 2RH ALO PE



**HGX 2SH ALO SWW2 PE** 

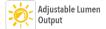


**HGX 2RH ALO SWW2 PIR** 



**HGX LED 2RH MO** 

	Stock Configurations	
Series Nomenclature	UPC	Features
HGX LED 2RH 40K 120 DDB HGX LED 2RH 40K 120 WH	00194995254156 00194995254170	
HGX LED 2RH ALO 40K 120 PE DDB HGX LED 2RH ALO 40K 120 PE WH	00194995254200 00194995254194	
HGX LED 2RH ALO SWW2 120 PE DDB HGX LED 2RH ALO SWW2 120 PE WH	00194995254255 00194995254316	3 cm SWITCHABLE
HGX LED 2SH ALO SWW2 120 PE DDB HGX LED 2SH ALO SWW2 120 PE WH	00194995255214 00194995255207	3cr SHYTCHABLE
HGX LED 3RH ALO SWW2 120 PE DDB HGX LED 3RH ALO SWW2 120 PE WH	00194995255160 00194995255139	3cr SHYTCHABLE
HGX LED 2RH ALO SWW2 120 PIR DDB HGX LED 2RH ALO SWW2 120 PIR WH	00194995254330 00194995255092 *wall mounted only	SWITCHABLE SWITCHABLE
HGX LED 2RH 40K 120 MO DDB M2 HGX LED 2RH 40k 120 MO WH M2	00196182114717 00196182114700	









8

# **ESXF LED Flood Luminaires**

The Lithonia Lighting® ESXF LED Floodlight is an all-in-one flood that gives ultimate versatility by offering 36 configurations in one product while delivering superior illumination and offering easy access to controls for color switching, lumen switching, and selectable photocell.



The ESXF family has four sizes with lumen packages ranging from 1,500 to 20,000 lumens and are designed to replace 150W to 500W Quartz or 75W to 400W HID floodlights.

ESXF comes with the two most common mountings already included in the box, making on-the-spot reconfiguring quick and easy. No more go-backs!

Catalog Number		Adjustable Lum ALO	en Output	Switchable CCT SWITCHARLE SWW2	Dusk-to-Dawn Operation PE	Input Voltage	Included Mounting Options	CRI	
ESXF1 PO SWW2 THK DDB		2500L				120-277V	Knuckle Only, mounting plate		
ESXF1 ALO SWW2 KY DDB	1500L	3000L	5000L			120-277V	Knuckle & Yoke, mounting plate		
ESXF2 ALO SWW2 KY DDB	3500L	5500L	7500L	Switchable 3000K, 4000K, 5000K		120-277V	Knuckle & Yoke, mounting plate		
ESXF3 ALO SWW2 YS DDB	8500L	10500L	44000		Included Standard, Selectable On/Off	120-277V	Yoke & SlipFitter	80CRI	
ESXF3 ALO SWW2 UVOLT YS DDB	8500L	10500L	14000L			120-347V	Yoke & SlipFitter		
ESXF4 ALO SWW2 YS DDB	160001	190001	20000L			120-277V	Yoke & SlipFitter		
ESXF4 ALO SWW2 UVOLT YS DDB	16000L	18000L	20000L			120-347V	Yoke & SlipFitter		

 $More\ configurations\ are\ available.\ \underline{\textit{Click here}}\ or\ visit\ www. acuity brands. com\ and\ search\ for\ ESXF\ LED.$ 

#### **ESXF Stock Configuations**

Catalog Number	UPC	Ci Code	Number of fixtures per pallet	Traditional Replacement
ESXF1 PO SWW2 THK DDB	00196182393051	*276AL6	400	150W Quartz or 75W HID
ESXF1 ALO SWW2 KY DDB	00196182393204	*276ALH	400	500W Quartz or 150W HID
ESXF2 ALO SWW2 KY DDB	00196182393242	*276ALU	360	500W Quartz or 175W HID
ESXF3 ALO SWW2 YS DDB	00196182393266	*276ALW	144	250W HID
ESXF3 ALO SWW2 UVOLT YS DDB	00196182393273	*276AM0	144	250W HID
ESXF4 ALO SWW2 YS DDB	00196182393280	*276AM2	144	400W HID
ESXF4 ALO SWW2 UVOLT YS DDB	00196182393297	*276AM4	144	400W HID

Accessories: Order as separate catalog number.

ESXF P0 and ESXF1 yoke mount accessory
\*276ARA ESXF1YK DDB

Click here to visit Accessories.



\*ESXF1 P0 includes knuckle mount only. 2,500 lumens only.

Outdoor LED Wall-Mounted Luminaires

# **ESX LED Area Luminaires**

#### ESX1

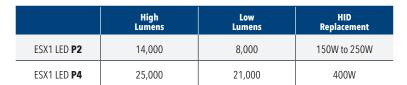
The ESX1 LED area luminaire provides the combination of best product value, best price and best delivery. ESX is ideal for one-for-one replacement of HID area lighting and provides up to 76% energy savings, long service life and fast payback. All ESX luminaires feature adjustable light output, providing two light levels from one product, allowing greater flexibility while helping reduce inventory costs. All luminaires feature a reversible arm that allows for mounting on both round and square poles.





#### Adjustable Light Output (ALO) technology:

Internal bi-level switch with two light levels





#### **Round and Square Pole Mounting:**

A single reversible arm fits both round and square poles.

#### **Best Product**

>70% energy savings with superior illumination when replacing HID

#### **Best Price**

Low initial cost ensures quick payback and long-term financial reward

### **Best Delivery**

All ESX configurations are in stock at Acuity regional distribution centers

### **4000K Stock Configurations**

Luminaire	HID Replacement Wattage	Lumen Output	Input Power	Voltage	Finish	Catalog Number	CI Code	UPC
ESX1 P2	150W - 250W	8,000 - 14,000	50W - 98W	(120V – 277V)		ESX1 LED P2 40K R3 MVOLT UPA BLS DDBXD M2	*269PG3	00194994838302
ECV4 D4	400)4/	21,000 -	146W -	(120V - 277V)	Dark Bronze	ESX1 LED P4 40K R3 MVOLT UPA BLS DDBXD M2	*269PG8	00194994838340
ESX1 P4 400W	400W	25,000	190W	(120V - 277V)		ESX1 LED P4 40K R5 MVOLT UPA BLS DDBXD M2	*269PGG	00194994838418

#### **5000K Stock Configurations**

Luminaire	HID Lumen Input Voltage Finish Wattage Output Power		Finish	Catalog Number	CI Code	UPC		
ESX1 P2	150W - 250W	8,000 - 14,000	50W - 98W	(120V - 277V)		ESX1 LED P2 50K R3 MVOLT UPA BLS DDBXD M2	*269PGY	00194994838555
		21,000 -	146W -	(120V - 277V)	Dark Bronze	ESX1 LED P4 50K R3 MVOLT UPA BLS DDBXD M2	*269PH1	00194994838531
ESX1 P4	400W	25,000	190W	(120V - 277V)		ESX1 LED P4 50K R5 MVOLT UPA BLS DDBXD M2	*269PH2	00194994838548

#### Accessories: Order as separate catalog number.

12

Catalog Number	Description	CI Code	UPC
ESXWBA DDBXD U	ESX WBA wall bracket, dark bronze finish	*270S5T	00194995092826
ESX1HS U	ESX1 house side shield, dark bronze finish	*272VS8	00194995602926

# **CNY LED Canopy**

### CNY P0 | P1 | P2

The CNY LED canopy luminaires are cost effective solutions to replace up to 250W metal halide canopy lights. A quick mount mechanism, an LED array and diffused lens, and easily affordable prices make CNY easy to install, easy on your eyes, and easy on the wallet.









Discrete LED array and diffused lens for uniform distribution and minimum glare.



Four side entry conduit ports.



14 x 14 beauty place accessory (CNYBCP) ordered and shipped separately.

A quick mount feature means installation in five minutes with no need to open luminaire to install.









#### **4000K Stock Configurations**

Luminaire	HID Replacement Wattage	Lumen Output	Input Power	Voltage	Mounting	Finish	Catalog Number	CI Code	UPC
CNY LED PO	CFL, Halogen	3,500	27W			Dark Bronze	CNY LED PO 40K MVOLT DDB	*252KS8	193047085991
CNYLEDPO	Ci L, Halogeli	3,300	27 VV	MVOLT (120V - 277V)	Juction Box Surface Mount Pendant Mount	White	CNY LED PO 40K MVOLT WH	*252KSA	193047086004
CNY LED P1	70W - 150W	4,500	35W			Dark Bronze	CNY LED P1 40K MVOLT DDB	*249XPY	191848093320
						White	CNY LED P1 40K MVOLT WH	*249YLK	191848093337
CNY LED P2	150W - 175W	6,600	52W			Dark Bronze	CNY LED P2 40K MVOLT DDB	*249XR1	191848093344

#### **5000K Stock Configurations**

Luminaire	HID Replacement Wattage	Lumen Output	Input Power	Voltage	Mounting	Finish	Catalog Number	CI Code	UPC	
CNY LED PO	CFL, Halogen	3,500	27W		Juction Box		CNY LED PO 50K MVOLT DDB	*252KS9	193047085984	
CNY LED P1	70W - 150W	4,500	35W	MVOLT (120V -	Surface Mount Pendant Mount	Juliaco	Dark	CNY LED P1 50K MVOLT DDB	*249XR0	191848112076
CNY LED P2	150W - 175W	6,600	52W	277V)		Bronze	CNY LED P2 50K MVOLT DDB	*249XR2	191848093351	

**Outdoor LED Area and Flood Luminaires** 

# **BarnGuard LED Security Light**

#### **BGR ALO**

The BarnGuard LED security light has it all, with its white light, high CRI, instant-on, dusk-to-dawn operation, and low energy consumption. These benefits come at a very affordable price, making BarnGuard a no-brainer upgrade. The BarnGuard maintains the classic aesthetic and always looks the part.









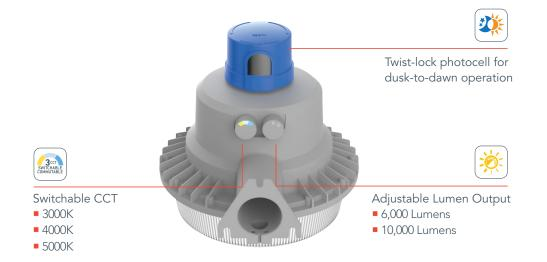
Easy to install with integral slipfitter and direct mount bracket for walls and poles.



Detachable acrylic lens included for traditional style and glare control or remove for cut-off applications.



Optional arm mount accessory sold separately (OMA / \*136XUY / 00745973700907)



#### **BGR Stock Configurations**

14

Series	Adjustable Lumen Output ALO	Switchable CCT SWW2	Input Voltage	Controls	Finish
BGR	6,000L   10,000L	3000K, 4000K, 5000K	120-277V	PER Twist-lock Photocell	DNA Aluminum

Catalog Number	CI CODE	UPC	Pallett Quantity
BGR ALO SWW2 MVOLT PER DNA	*27702H	196182551260	72

# **BarnGuard LED Security Light**

#### **BGS P2 LED**

The Lithonia Lighting® BarnGuard BGS LED security lights are the affordable option for your everyday needs lighting large areas including yards, farms and pathways.











#### BGS P2 Quick Facts:

- Available in 6,000 lumens, 45W
- Switchable Color Temperature (3000K/4000K/5000K)
- Adjustable photocell for dusk-to-dawn operation
- Multi-volt for 120V to 277V

Luminaire	CI Code	UPC	Lumens	Wattage	Voltage	сст	Finish	Replaces Up To	Pallet Quantity
BGS P2 SWW2 MVOLT PE DDB M2	*27702N	196182551277	6000L	45	MVOLT 120-277V	SWW2 3000K, 4000K, 5000K	DDB	150W Metal Halide	120

Outdoor LED Area and Ceiling Luminaires









Highlighting the most popular and competitively priced products, the discretionary stock solutions from Lithonia Lighting® simplifies the product selection allowing you to improve productivity and drive sales. Products are stocked in multiple regional warehouses throughout the country. Select configurations are also featured in the Contractor Select® program.



es	CS MONEY OF THE PERSON OF THE	<b>TWR LED</b> TWR1   TWR2 (2,300 – 16,100 lumen range) Classic appearance and traditional shape with added benefits of upgraded performance and modern features
Wall-Mount Luminaires	CS TOTAL	<b>TWS LED</b> TWS (1,000 – 2,400 lumen range) Classic appearance and traditional shape with added benefits of upgraded performance and modern features
all-Mount	CS WITHER	<b>TWX LED</b> TWX1   TWX2   TWX3 (2,950 – 13,850 lumen range) Ground-up design with a low initial cost while providing superior performance and a traditional form
×	CS	<b>WPX LED</b> WPX0   WPX1   WPX2   WPX3 (850 – 9,200 lumen range) Architectural looks at stock prices for everyday wall-mounted needs
Floodlights	CS	<b>HGX LED</b> HomeGuard LED Family (1,700 – 4,100 lumen range) Long-lasting, energy-efficient residential and commercial security floodlighting solution
Flood	CS WILLIAM	<b>ESXF LED</b> Floodlight Family (1,500 – 20,000 lumen range) Easy access to adjustable lumen output, switchable color temperatures, and a selectable photocell
res	CS	<b>ESX LED</b> P2   P4 (8,000 – 25,000 lumen range) Complete area lighting package providing everything required to replace 150W to 400W HID luminaires
Area Luminaires	CS	<b>BGR LED</b> (6,000 – 10,000 lumens) Adjustable lumen output and switchable color temperatures at an affordable price and easy installation
Area	CS	<b>BGS P2 LED</b> (6,000 lumens) Affordable option with switchable technology for your everyday needs lighting large areas including yards, farms and pathways.
Ceiling	CS	CNY LED P0   P1   P2 (3,500 – 6,600 lumen range) Cost-effective canopy luminaire solution with a quick mount mechanism, an LED array and diffused lens